University of Applied Sciences





Polyploidization of Lilium and Tulipa

Shurui Zhang (Marco) International Horticulture and Marketing Van Hall Larenstein, University of Applied Sciences Student Number: 851219001 Thesis Period: 1st of February – 25th of June 2010 Organization: Ornamental Breeding Group, Plant Research International Supervisor of PRI: Dr.Jaap van Tuyl Maarten Holdinga, Hongzhi, Wu, Alex van Silfhout, Ramanna Munikote Supervisor of VHL: Dr. Tracey Campbell

SUMMARY

Tulip and lily, which belongs to the genus *Tulipa* and *Lilium*, respectively are the economically most important ornamental crops in The Netherlands. Due to their important economic and ornamental value, breeding plays an important role to create new economically and potentially new cultivars. Polyploidization also plays an important role in the interspecific breeding of lilies and tulips. The reasons for using polyploidy in lily breeding are to obtain larger flowers, stronger stems (especially important for forcing under low light conditions during the winter period) and to restore fertility in F1- interspecific hybrid at the tetraploid level. Diploid gamete selection and artificial chromosome doubling are the two main ways to achieve polyploidization in tulip and lily breeding. There are two aims of this thesis; one is selecting 2n pollen producers from F1 hybrids of T. gesneriana x T. fosteriana tulip hybrids crossing experiment. Furthermore, to test one year old tulip seedlings for ploidy levels of the F1 progenies in order to determine the result of the function of the 2n pollen for which the genotypes were previously selected. In this thesis report, two activities have been attempted to achieve Polyploidization in tulip and lily by two different approaches. The second objective was to investigate the efficiency of *in vitro* chromosome doubling by using different concentrations of oryzalin in lily.

For tulip 2n pollen producer selection experiment, 171 different F1 tulip progenies were tested for the pollen germination rate, then selected the ones that had higher pollen fertility as well as possessed different sizes of pollen grain as determined by measurements. In total 13 of these F1 progenies which had large pollen grain sizes were selected. Based on the selection results, 308 one year old tulip F1 seedlings derived from crosses between diploid cultivars and selected diploid 2n pollen producers (2x X 2x, 202 samples) and triploid cultivars and selected diploid 2n pollen producers (3x X 2x, 106 samples) were tested for the ploidy levels. The result indicated that in the crosses of 2x X 2x, we got the impression as if the 2n pollen is not functional and produced hardly any polyploidy progenies. But in the case of 3x X 2x crosses there was clear evidence that the progenies had resulted from the functioning of 2n pollen.

Key words: 2n gametes, Polyploidization, Tulipa, Lilium

ACKNOWLEDGEMENTS

Two years ago when I arrived in The Netherlands, I was attracted by the impressive view of the flower fields near De Keukenhof and the outstanding Dutch flower industries. From then on, I realized that flower industry is suitable for my future career, especially after I finish my placement in Testcentrum in Hillegom from February. to June, 2009, my passion for flowers industry was becoming deeper and deeper. Now I am going to graduate and flower industry will be my first option for the future career, especially related to lilies and tulips. It is my great honour to express my gratefulness to everybody who helped me in different ways.

I would like to thank Dr. Jaap van Tuyl, my supervisor in Plant Research International. You gave me a great chance to join your ornamental breeding group for my bachelor graduation thesis. You did an excellent job to combine scientific research with project management based on your over 30 years of experience in ornamental breeding aspects. You also helped me a lot with my thesis report and explained to me patiently every single question which I didn't understand, without your help, it would have been impossible for me to fulfil my research and thesis smoothly.

I would like to thank Dr. Tracey Campbell, my supervisor of Van Hall Larenstein University and also my teacher of Sustainable Horticulture. You did an excellent job both in teaching and supervising students, and during my thesis work, I improved my report writing ability and of course my English improved after your guidance. You also have very strict requirements for your students and indeed, that's what I do need, your strict conduct is my personal pusher.

I would like to thank Dr. Ramanna Munikote. Your knowledge and enthusiasm on cytogenetic gave me a very deep impression, and thank you very much for coming every Wednesday to discuss with me about my report and experiments, and I do appreciate the comments you gave me for my thesis report.

I want to thank Dr. Wu Hongzhi. You helped me a lot during my thesis period with my report, solving my questions when I had problem to understand it in English.

I also would like to thank our group members: Alex, we always had nice discussions about lily breeding and exchanging opinions in a humorous way; Maarten Holdinga, you supervised me for my whole experiments related to tulips. Paul Bijman, you guided me during my first two weeks in PRI and explained to me the background of tulip Botrytis. Marc, we have spent a nice time while working together both in the greenhouses and labs. Paul, Arwa, Wang Zhigang, Jerry, Teus etc... we helped each other during my thesis period.

I also would like to thank the people who I don't remember your names, but have spent nice time together in The Netherlands, all your smiling faces will always be in my heart.

Finally I would like to thank my family, especially my parents, they are under heavy financing pressure to support my study in The Netherlands, I love you all.

TABLE OF CONTENTS

1	INTRODUCTION	1
1.1	General aspects	1
	1.1.1 Lilium	1
	1.1.2 Tulipa	1
1.2	2 Polyploidization	2
1.3	3 Research Objectives	3
1.4	4 Research questions	3
2	RESEARCH METHODS AND PROCEDURES	5
2.1	l Pollen analysis	5
2.2	2 Crossing experiments	7
2.3	3 Chromosome doubling	8
3	RESULTS & DISCUSSION	10
3.1	Unreduced (2n) pollen analysis in tulip	10
	3.1.1 Pollen fertility test based on germination	10
	3.1.2 2n pollen identification	10
	3.1.3 Flow cytometry testing results	14
	3.1.4 Discussion of 2n pollen experiment	16
3.2	2 Lily bulb scale chromosome doubling	17
4	CONCLUSIONS AND RECOMMENDATIONS	20
REF	ERENCES	21
APP	ENDIX	24

1 INTRODUCTION

1.1 General aspects

1.1.1 Lilium

The genus *Lilium* belongs to the Liliaceae family which comprises of about 80 species (Comber, 1949) and thousands of cultivars (Leslie, 1982-2005). The common name of *Lilium* is lily and they originated in the Himalayan region and they have extended over the mountain areas in the Northern hemisphere (De Jong, 1974). Based on various morphological and physiological characteristics, the lily species are taxonomically classified into seven sections. They are: Lilium, Martagon, Pseudolirium, Archelirion, Sinomartagon, Leucolirion and Oxypetalum (Comber, 1949).

Wild lily species, which are predominantly diploid (2n=2x=24), within each section are relatively easy to cross and the hybrids are mostly fertile. Most cultivars are interspecific hybrids of species within the sections (especially Leucolirion, Sinomartagon and Archelirion) and represent the most important cultivated groups, namely the **Longiflorum hybrids**, the **Asiatic hybrids** and the **Oriental hybrids** (Van Tuyl *et al.*, 2002).

1.1.2 Tulipa

Tulipa's common name is tulip and it is a perennial plant comprising of about 150 bulbous species with showy flowers, in the family Liliaceae. Tulips originated from southern Europe, north Africa and Asia from Anatolia and Iran in the west to northeast of China. The centre of diversity of the genus is in the Pamir and Hindu Kush Mountains and the steppes of Kazakhstan. The tulip was introduced into the Netherlands from Turkey in the 16th century (Van Tuyl and Van Creij, 2006).

According to the taxonomic classification by Van Raamsdonk *et al.* (1997), the genus is divided into two subgenera: *Tulipa* and *Eriostemones*, and these two subgenera are classified into eight sections:

Subgenus Tulipa: Tulipa, Eichleres, Tulipanum, Kolpakowskianae, Clusianae

Subgenus Eriostemones: Australes, Saxatiles, Biflores

Tulipa gesneriana belongs to subgenera *Tulipa*, section *Tulipa*, and is the most important cultivar group. Darwin Hybrids are interspecific hybrids between *T. generiana* and *T. fosteriana* (Lefeber, 1960). Darwin Hybrid tulips are excellent cultivars because their large flower, sturdy stem and plant size. In the Netherlands, Darwin Hybrids constitute about 8% of the total tulip production area (Marasek *et al.*, 2006).

1.2 Polyploidization

Polyploidization plays an important role in the interspecific breeding of lilies and tulips. The reasons for using polyploidy in lily breeding are larger flowers, stronger stems (especially important for forcing under low light conditions during the winter period) and in interspecific hybridization to restore F1- fertility at the tetraploid level (artificial chromosome doubling or mitotic polyploidization) (Van Tuyl *et al.*, 1989).

In ornamental plants, interspecific hybridization is the most important source of genetic variation. Most tulip species and cultivars are diploids, but recently more and more triploid and tetraploid cultivars are introduced (Van Tuyl and Van Creij, 2006). In tulip, triploid and tetraploid cultivars generally have larger flowers, stronger stems, sturdy flower segments and withstand transport as cut flowers.

Generally there are two ways for polyploidization which can be categorised into mitotic polyploidization and meiotic polyploidization (Lim and Van Tuyl, 2006). In the case of mitotic polyploidization chromosomes are doubled by treating vegetative tissues which spindle inhibitors like colchicine (Blakeslee and Avery, 1937) or oryzalin (Van Tuyl *et al.*, 1992). However due to the preferential pairing between homologous chromosomes at metaphase I of the meiosis in induced allopolyploids, there is a lack of homoeoloeogous recombination between parental genomes. Therefore in case of mitotic polyploidization the introgression of characters in the next generation is limited.

In the case of meiotic polyploidization (sexual polyploidization) 2n gametes which occur occasionally in interspecific hybrids are directly formed in diploid plants. This leads to homoeologous recombination between the parental chromosomes. This obviously facilitates intergenomic recombination in the progenies. In addition, 2n gametes can transmit broad heterozygosity to the polyploid offspring (Lim *et al.*, 2000). Because 2ngametes can overcome F1 sterility in interspecific hybrids, induce intergeneric recombination as well as promote hybrid vigour, these are important in breeding (Van Tuyl *et al.*, 1989).

1.3 Research Objectives

- *i.* Selecting (unreduced gamete) 2n pollen producing F1 hybrids (2n pollen producers) of *T. gesneriana* x *T. fosteriana* tulips that can be used for crossing experiment.
- *ii.* Investigating the efficiency of *in vitro* chromosome doubling by using different concentrations of oryzalin in lily.

1.4 Research questions

- 1.4.1 How to define which tulip F1 hybrid genotypes of *T. gesneriana* \times *T. fosteriana* will produces 2*n*-pollen that can be used for polyploidization?
 - 1.4.1.1 How to define pollen fertility?
 - 1.4.1.2 How to identify 2n pollen in tulip?
 - 1.4.1.3 Does the 2n pollen size differ in different genotypes?
 - 1.4.1.4 What polyploid levels of progenies are produced when 2n pollen producing diploid genotypes are used in 2x X 2x (diploid mother crosses diploid father) and 3x X 2x (triploid mother crosses diploid father) crosses?

1.4.2 Is oryzalin an efficient compound for *in vitro* chromosome doubling of certain lily genotypes?

- 1.4.2.1Which oryzalin concentration (0.003% and 0.001%) results in higher number of polyploid plants?
- 1.4.2.2 Do different genotypes give different polyploidy results?


2 RESEARCH METHODS AND PROCEDURES

2.1 Pollen analysis

Material

The experimental material consists of 171 different F1 genotypes from the interspecific crosses between *T. gesneriana* x *T. fosteriana*, these flower bulbs of which were grown at PRI.

Methods



Step 1: Pollen fertility testing

Tulip anthers were emasculated by clean forceps when they started blooming in the glasshouse. Fresh pollen grains were stored in the small Petri dishes and dried in the desiccators in the glasshouse (the desiccators should put under shadow in order to avoid sunlight irradiating on the pollen grains directly). When pollen grains were dry (normally it will take 18 hours), pollen grains were cultured in germination medium (100g/L sucrose, 20mg/L Boric Acid, 200mg/L Calcium Nitrate + 5g/L Agar, pH~5.8) and stored the Petri dishes in the same desiccators in the glasshouse (no additional condition needed, just stay in the glasshouse condition). After one day, germinated pollen tubes were observed by using light microscope and the pollen fertility was recorded by counting how many pollen gives tubes in total tested pollen because only fertile pollen are able to produce tubes. Finally the genotypes which had acceptable levels of fertility (\geq 5%) were selected and those genotypes were used for conducting 2*n* (large) pollen test.

Step 2: Estimation of the frequency of large pollen

Fresh pollen grains from genotypes which had relatively higher fertility ($\geq 5\%$, selected from step 1) were brushed on the solid medium (20g/L Daishin Agar and water), then observed by using light microscope. Generally 2*n* pollen grain had twice the DNA content as compared to haploid pollen grains, which means 2*n* pollen grains diameter is approximately twice as large as haploid pollen grain (Figure 1). The bigger pollen ratio of each genotype was approximately estimated by counting the number of large pollen grains out of total 50 pollen grains of each genotype, and selected genotypes which had relatively higher proportion of large pollen ($\geq 10\%$) for the next steps.

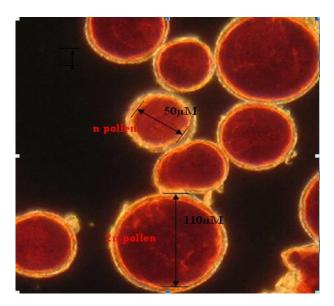


Figure 1. A microscopic view of tulip F1 hybrid pollen sample (date: 19-03-2010, by Shurui. Zhang)

Step 3: Pollen size measuring

Selected genotype's pollen (use fresh pollen again) from previous steps were stained by Lactophenol acid fuchsin (20 g phenol, 20 ml Lactic acid (90%), 40

ml Glycerine (98%), 20 ml water, 80 mg Acid fuchsin). The solution was made in a brown bottle and stirred thoroughly.). After staining, photos of stained pollen were made by light microscope with 10 x 1 magnification. Pollen grain sizes were measured by computer software MicroMeasure, and record data into Microsoft Excel. Finally the genotypes which had 2n pollen grain sizes were selected for the crossing experiments (see 2.2).

Step 4: Ploidy testing in one year old seedlings of tulips through flow cytometry

The flow cytometry analysis was done by the breeding support laboratory IRIBOV (a Dutch company which is specialized for testing polyploidy of plants), the Netherlands. Flow cytometry is a technique for counting and examining microscopic particles, such as cells, nuclei and chromosomes, by suspending them in a stream of fluid and passing them by an electronic detection apparatus (www.iribov.nl/iribov1/analyse_lab.html).

Seedlings derived from crosses either between diploid *T. gesneriana* (2x) and diploid GF (*T. gesneriana* x *T. fosteriana*) (2x) or triploid *T. gesneriana* (3x) and diploid GF (2x) were selected, All the diploid male parents produced large pollen grains based on the results described above. Tips of each seedling were cut by scissors. In total 308 F1 seedlings were tested, and among these 202 were from cross between 2x X 2x, and 106 of them were from 3x X 2x crosses.

2.2 Crossing experiments

After pollen grain size analysis, the selected 2n pollen producers were used for the crossing experiment in the tunnel and also on the tulip testing field. Crosses were made between 15^{th} and 29^{th} of April, 2010. In total 2449 tulip plants were crossed, mostly the popular cultivars (*T. gesneriana*) were used as mothers and the selected 2n producers were as fathers. The crossing experiment result will be available next year.

2.3 Chromosome doubling

Material

Lily bulb scales were obtained from PRI. Three different genotypes (OT, TO and TT) of a total of seven plant groups were used as Table 1. Due to the lack of materials, there was no control treatment for group numbers 61099, 61098, 61097 and 61039, because control treatment cannot give polyploid results.

		Experiment	Number of starting scales						
Genotype	Number	Date	C	Concentrations	5				
			0.001%	0.003%	control				
TT	062433	2010/2/18	36	36	43				
TT	061099	2010/2/23	21	24	0				
TT	061098	2010/2/23	35	37	0				
TT	061097	2010/2/24	40	34	0				
OT	061039	2010/2/24	38	34	0				
ТО	082171	2010/2/25	10	10	5				
OT	082154	2010/2/25	14	15	5				

Table 1. Lily bulb scale chromosome doubling experiment details.

Methods

Lily bulb scales were split and washed with demi water, the rotten scales were thrown away. **The following steps were done in the sterile area.** Lily bulb scales were cleaned again by 2% hypochlorite (half Liter) for 20 minutes. After sterilizing the scales, hypochlorite was washed away by sterile water 3 times (1 minute, 5 minutes and 10 minutes). After washing, the bottom of each scale was cut because hypochlorite can destroy the cells from wounding areas. If the scales are too big, there were cut into 2 or even 3 pieces in the middle of the scale, and then the scales were dried in flow cabinet for 5 minutes. Oryzalin solution was made before and there were two different oryzalin concentrations and one control (only for 3 groups) were used in the experiment, 0.001% and 0.003% (0.001% = 75 μ l/150ml

sterile water, $0.003\% = 225 \ \mu l/150 ml$ sterile water), always shaking the beaker while diluting the oryzalin, otherwise crystals will be formed. When scales were dry, they were placed in the oryzalin working solution for 3 hours. After 3 hours, scales were washed again with sterile water 3 times (1 minute, 5 minutes and 10 minutes), and the scales were placed into Petri dishes and dried for 5 minutes. Scales were transfered into lily propagation media (Morashige and Skoog salt with vitamins 2.2g/l, sucrose 50g/l and Gelrite 4g/l, pH ~ 5.8), one scale per plastic tube in order to avoid infections from other scales, then the tubes were labeled. Finally the tubes were stored in dark at 25 °C in the environment room of Plant Breeding Group in PRI.

The tubes were checked at least once a week, and the ones that were infected were thrown away. After several weeks, young bulbs were formed in the bottom of scales and then the number of remaining scales for each genotype and treatment was record. When the new bulbs were big enough, they were transplanted to new lily propagation medias (same as before) to make sure that they had enough space to grow. Before transplanting, a small piece of the each young bulb (can be a piece of root, seedling or scale) was taken for the flow cytometry testing (as per Van Tuyl *et al.*, 1992).

3 RESULTS & DISCUSSION

3.1Unreduced (2*n*) pollen analysis in tulip

3.1.1 Pollen fertility test based on germination

There were 171 different genotypes of tulip growing under greenhouse conditions and tulips started blooming on 1^{st} March. In total, pollen fertility of 684 individual F1 hybrid genotypes of *T*. *gesneriana* and *T. fosteriana* were tested, of which 280 of them showed germination rate higher than 1%, and 226 of individuals showed germination rate higher than 5%.

Appendix I shows the pollen fertility results. From the results we can see that there were 9 F1 hybrids which were derived from crosses between KeesNelis and Cantata having higher pollen fertilities, 45 F1 progenies derived from crosses between cultivars and Darwin Hybrids also having higher pollen fertilities (because reasons like virus and disease, some plants could not bloom so that there was no data recorded).

3.1.2 2n pollen identification

The estimation of 2n pollen was done after pollen fertility testing. Pollen samples from 54 F1 hybrids (selected in 3.1.1) with relatively higher pollen fertility (higher than 5%) and one cultivar (090004) as control were analysed.

After pollen size measurement, there were 17 F1 hybrids which were able to produce larger pollen grains as compared with the diploid control cultivar's pollen size. Seven of 17 F1 genotypes were selected for coming flow cytometry testing (for the other genotypes, there were no F1 seedlings available from last year). Table 2 shows the range of pollen size of these 17 hybrids and one control cultivar (090004 Kees Nelis). Highlighted genotypes 20168-3, 10170-7, 20190-4, S-20168-2, S-20253-1, 20230-9 and 20241-2 were the selected ones for flow cytometry testing.

	able 2.1 ohen sizes of 17 selected hybrids pohen size + 1 controls.								
Genotype	Average Pollen length (µm)	Minimum pollen length (µm)	Maximum pollen length (µm)						
20251-1	47.49	35.82	79.99						
090004	55.19	39.64	69.78						
89191-24	61.93	37.36	98.83						
20251-2	63.57	48.91	120.45						
20231-1	69.78	41.75	110.90						
89191-96	73.36	54.90	110.57						
S-20253-1	76.20	40.97	128.60						
20259-12	76.36	38.06	126.98						
S-20186-2	76.74	48.82	137.25						
20241-2	78.35	51.04	119.91						
89191-111	79.92	53.63	113.67						
20170-4	83.21	36.33	126.29						
20185-4	87.10	67.52	110.60						
20168-3	87.31	60.57	129.11						
20190-4	88.93	65.68	116.99						
20230-9	89.03	69.69	118.25						
20232-2	89.16	58.89	109.85						
20170-7	89.78	54.24	113.87						

 Table 2.Pollen sizes of 17 selected hybrids' pollen size + 1 controls.

In general, 2n pollen is 1.7 times bigger than n pollen (Sato., *et al*, 2010), in this experiment, it was considered the pollen grain which had 1.7 times bigger size than the control cultivar's average pollen grain size as 2n pollen.

From Table 3 we can see the 7 selected F1 genotypes' 2n pollen percentages. According to the result, genotype 20168-3 and 20190-4 both has highest 2n pollen percentage compare to the others, respectively 82.78% and 86.25%.

.

Tuble et 211 ponen percentage of beleete	a : ~ a.
F1 Hybrids	2 <i>n</i> pollen percentage
20168-3	82.78
20170-4	47.14
20190-4	86.25
S-20186-2	31.30
S-20253-1	18.13
20230-9	8.47
20241-2	25.40

Table 3. 2n pollen percentage of selected 7 F1 hybrid.

From Figure 2 to Figure 6, it can be seen that the pollen grain size distributions in percentages in the 7 certain selected F1 genotypes. At least 100 pollen grains' sizes were measured in order to get realiable data. Figure 2 shows the distributions of the certain 3 cultivars which only have one peak point in a high size level (85μ m - 95μ m), they might be the cultivars which produce large amount of 2n pollen.

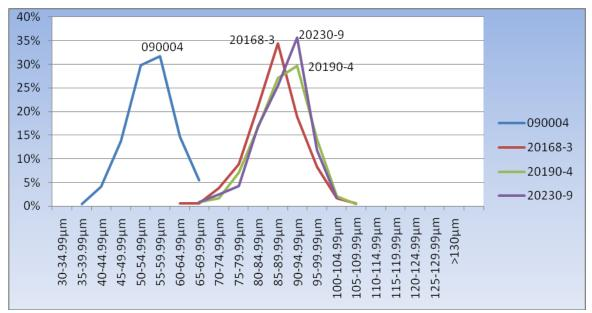


Figure 2 Distributions of pollen grain sizes in percentage of 20168-3, 20230-9, 20190-4 and control cultivar 090004

From figure 2 to figure 6, these certain cultivars all have 2 peak points, especially for S-20168-2, S-20253-1 and 20241-2. The pollen grain size near the first peak point (in the lower size distribution) may be considered as n pollen and pollen grain size near the second peak point (in the higher size distribution) may be considered as 2n pollen. The ratio of $n/2n \approx 3/1$.



Figure 3 Distributions of pollen grain sizes in percentage 20170-7 and control 090004

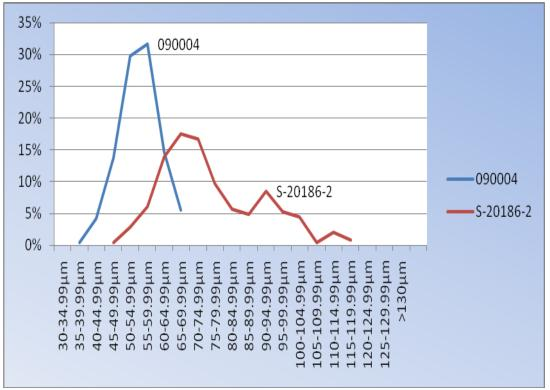


Figure 4 Distributions of pollen grain sizes in percentage S-20186-2 and control 090004

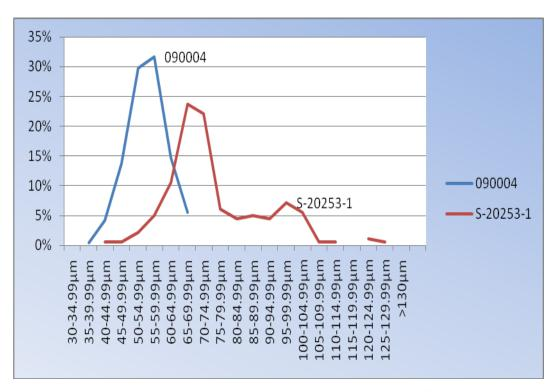
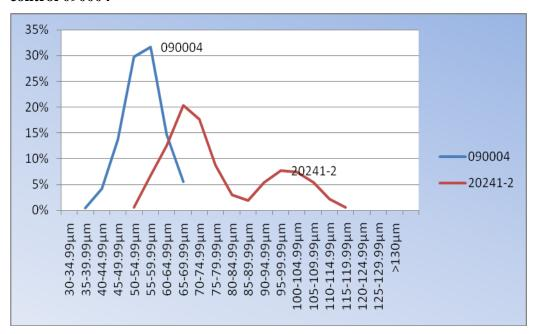
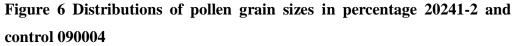


Figure 5 Distributions of pollen grain sizes in percentage S-20253-1 and control 090004





3.1.3 Flow cytometry testing results

Flow cytometry testing was done by breeding support company, IRIBOV. In total 308 different one year F1 seedling genotypes have been tested, of which 202 of them were crossed between diploid *T*.

gesneriana and diploid GF (*T. gesneriana X T. fosteriana*) 2*n* pollen producers (2x X 2x) (see Appendix II), 106 of them were crossed between triploid *T. gesneriana* and diploid GF 2*n* pollen producers (3x X 2x) (see Appendix III) and all the fathers were the 7 selected 2*n* pollen producers. As we can see from Table 4, with crosses 2x X 2x, 193 of them were diploid according to the flow cytometry testing result, only 9 of them were triploid. But for crosses 3x X 2x, there were 81 of them were tetraploid and 25 of them were even pentaploid.

Table 4. Ploidy levels of tulip seedlings drived from crosses of 2xand 3x mothers with 2n pollen producers.

Cross	No. of progeny analysed	Ploidy le	vels of the	progeny	
		2X	3X	4X	5X
2x X 2x	202	193	9	0	0
3x X 2x	106	0	0	81	25

As Appendix II shows, most F1 progenies which crossed between diploid (2x) mothers and diploid (2x) fathers (2n pollen producers) were diploid, but we also found 9 triploid seedlings, which means the 2n pollen grains were functional to be able to produce triploid progenies, but less efficient, because the amount of triploid progenies were rather low, approximately 5%. However, according to Appendix III, the 2n pollen producer seems more efficient in 3x X 2x than 2x X 2x. There were 81 tetraploid and 25 pentaploid progenies found (approximately 25%) and the ratio tetraploid/pentaploid $\approx 3/1$, it was approximate the haploid/diploid pollen ratio in 2n pollen producers 20241-2, S-20186-2 and S-20253-1 (Figure4, 5, 6 and Appendix III). This is confirmed by S-20253-1 in the 3x X 2x. Also pentaploid lily was found about 10 years ago in 3x X 2x by Lim et al. (2002). For tulips this new phenomenon can be seen as a milestone in the tulip breeding history.

3.1.4 Discussion of 2n pollen experiment

After the flow cytometry testing, the result showed that 2n pollen producers were less effective in the crossings between diploid *T*. *gesneriana* and diploid GF 2n producers (2x X 2x) comparing with crosses between triploid *T. gesneriana* and diploid GF 2n producer (3x X 2x) crosses. In order to find out the reasons, advices were given by my supervisor Jaap van Tuyl and Mr. Ramanna Munikote, the expert of gamete field.

In tulips, the embryo sac originates through tetrasporic 8-nucleate system, which means that all the four nuclei that are formed at the end of meiosis are included in the formation of embryo sac. Therefore, the secondary (or endosperm) nucleus and the egg cell (or megaspore) will possess ploidy levels of 4x and x chromosomes respectively. When there is normal fertilization, a haploid nucleus of the sperm cell will fertilize the egg cell and another haploid nucleus, the endosperm nucleus (i.e. double fertilization). As a result of this, an embryo with a 2x nucleus and an endosperm with a 5x nucleus is formed normally. In other words, the ratio of ploidy levels between the embryo: endosperm correspond to 1:2.5. If there is any deviation from this embryo/endosperm ratio occurs, then such embryos may be at a disadvantage in competition with normal embryos. For example, if a 2n pollen if functional, then we should expect an embryo with 3x chromosomes and an endosperm with 6x chromosomes. This will give a embryo/endosperm ratio of 1:2 and this may not compete effectively with normally formed embryos when present together in the same ovule. It might explained the very few number of triploids in the tulip progenies of 2x X 2x crosses (Table 4 and Appendix II).

On the other hand, in 3x X 2x crosses, the products of fertilization are expected to possess different embryo/endosperm ratios for the following reasons: in 3x plants the ploidy of endosperm nucleus in always 6x and that of the egg nucleus can vary anywhere between 12 to 36 chromosomes (with a range of aneuploids). Supposing the egg cell possesses 3x (and the endosperm nucleus being always 6x) and a haploid nucleus has fertilized, then we should expect an embryo with 4x and an endosperm with 7x chromosomes. This gives an embryo/endosperm ration of 1:1.7. Similarly, if 2n pollen has been functional in 3x X 2x cross, then we should expect an embryo with 5x and an endosperm with 8x chromosomes. This gives embryo/endosperm ratio of 1:1.6. It may be observed that both of these ratios are abnormal as compared to the ratio observed for normal diploid (1:2.5). Therefore, in 3x X 2x crosses the competition between different products of fertilization may not be as great as in 2x X 2x (non-reduced pollen) crosses. It was proved by Carputo et al., (2002) in Solanums and Ehlenfeldt et al., (1984) in potatoes. Comparing to their results, this might be the reason for the occurrence of both 4x and 5x tulip progenies in 3x X 2x crosses in spite of having an abnormal embryo/ endosperm ratio (Table 4 and Appendix III)

3.2 Lily bulb scale chromosome doubling

After different concentrations of Oryzalin treatments, young lily bulbs were formed in the wound area of the scales. Due to the artificial problem like talking while working in the sterile flow cabinet, working with dirty hands... the fungi and bacteria carried in the bulb scales themselves, the infected samples were thrown away. Table 5 shows the starting bulb scales number, remaining bulb scales number and the amount of young bulbs. As we can see, most scales were thrown away because the bacteria and fungi infections, especially number 061039 was completely fail in the end of the experiment, there was nothing left.

Genotype	No.	Experiment	Checking	No.of	No.of starting scales No. of remaining scales			No. of young bulbs				
		Date	date	0.001%	0.003%	control	0.001%	0.003%	control	0.001%	0.003%	control
TT	062433	2010/2/18	2010/5/23	36	36	43	9	8	3	9	4	6
TT	061099	2010/2/23	2010/5/23	21	24	0	1	5	0	2	3	0
TT	061098	2010/2/23	2010/5/23	35	37	0	13	12	0	10	27	0
TT	061097	2010/2/24	2010/5/23	40	34	0	18	13	0	15	3	0
OT	061039	2010/2/24	2010/5/23	38	34	0	fail	fail	fail	fail	fail	fail
то	082171	2010/2/25	2010/5/23	10	10	5	5	5	0	1	1	4
OT	082154	2010/2/25	2010/5/23	14	15	5	6	8	3	4	6	0

Table 5. Lily bulb scale chromosome doubling by different oryzalin concentrations and results.

There were 34 pieces (including one control) of lily bulb tissues which obtained from 6 genotypes have been tested. Table 6 shows the detail of the flow cytometry testing results (See Appendix IV for the original testing result). According to the result, for 0.001% Oryzalin treatment, 4 of 18 samples were tetraploid, polyploidy percentage was around 22%; for 0.003% Oryzalin treatment, 4 and 1 of 15 were tetraploid and octaploid, respectively, polyploidy percentage was around 33%. But due to the lack of testing samples, the result cannot give the convictive answer to which oryzalin concentration gives higher number of polyploid plants.

According to the result, almost every genotype gives tetraploid result except 061039 (completely fail because the infection) and 082171, but for 082171, there are still testing materials (young bulbs that are not big enough for testing) left. But by using this method, the first tetraploid *Lilium. henryi* X *Lilium. candidum* obtained from the oryzalin treatment came into flower and showed a fully restored fertility. This breeding material was released to the lily breeding firms in 1990 (Van tuyl., *et al* 1990). In cell cultures of potato and tobacco (Verhoeven *et al.*, 1991; Sree Ramulu *et al.*, 1990) and in maize callus (Wan *et al.*, 1991) oryzalin proved also to be the most efficient chromosome doubling agent as compared to APM (Tokunol M, a phosphoric amide herbicide) and colchicines.

			Oryzalin	Ploidy		
Number	Genotype	Amount	concentration	2x	4x	8x
062433	TT	1	Control	1		
062433	TT	3	0.001%	3		
		3	0.003%	1	2	
082154	ОТ	3	0.001%	1	2	
		2	0.003%	2		
061097	TT	6	0.001%	5	1	
		1	0.003%		1	
061098	TT	5	0.001%	4	1	
		4	0.003%	4		
061099	TT	0	0.001%			
		4	0.003%	2	1	1
082171	ТО	1	0.001%	1		
		1	0.003%	1		
Total		18	0.001%	14	4	
		15	0.003%	10	4	1

Table 6. Flow cytometry testing result for lily bulb chromosomedoubling. (testing date: 2010-06-17)

4 CONCLUSIONS AND RECOMMENDATIONS

The use of 2n gametes and chromosome doubling by oryzalin are both effective ways in plant polyploidization.

Unreduced (2n) gamete were successfully used in tulip 3x X 2x crosses and the pentaploid tulips were produced for the first time, 3x and 4x tulip should be used as mother for crossing in the future crosses.

One year seedlings can be tested for ploidy level.

More lily bulb samples should be tested in order to find out which oryzalin concentration will be ideal for chromosome doubling.

One year tulip seedlings ploidy level should be tested next year, especially the ones which crossed by 2n pollen producers this year.

REFERENCES

Blakeslee, A.F. and Avery, A.G. (1937) Methods of inducing doubling of chromosomes in plants. Journ. of Hered. 28:393-411

Carputo. D., Frusciante L and Peloquin. S.J (2002) The role of 2n gametes and endosperm balance number in the origin and evolution of polyploids in the Tuber-Bearing Solanums.

Comber, H.F. (1949) A new classification of the genus of *Lilium*. Lily Yearbook, Roy HortSoc 13:86-105

De Jong, P.C. (1974) Some notes on the evolution of lilies. Lily yearbook North Am Lily Soc27:23-28

Ehlenfeldt. M.K and Hanneman R.E (1984) The use of Endosperm Balance Number and 2n gametes to transfer exotic germplasm in potato.

Harlan, J.R. and De Wet, J.M.J. 1975. An O winge and a prayer. Bot Rev 41:361-390 Leslie, A.C. (1982-2005) The international lily register (including supplements). The Royal HortSoc, London.

Lefeber, W.D. (1960) Raising and introducing new tulips. The Daffodil and Tulip yearbook 25:16-24

Lim, K.B., M.S. Ramanna., E. Jacobsen and J.M. van Tuyl (2002) Evaluation of BC2 progenies derived from 3x-2x and 3x-4x crosses of *Lilium* hybrids: a GISH analysis

Lim, K.B and Van Tuyl, J.M. (2006) Lily, Lilium hybrids. Chapter 19 page 512-532 in: Flower breeding & genetics: Issues, challenges and opportunities for the 21st century. Kluwer Academic Publishers, Dordrecht (Ed. N.O. Anderson) Kluwer Academic Publishers, Published in Netherlands. 822 pp Lim, K.B., Van Tuyl J.M., Karlov G.I., Khrustaleva L.I. and De Jong J.H (2000). Introgression of interspecific hybrids of lily using genomic *in situ* hybridization (GISH). ActaHortic 508: 105-111.

Marasek, A., Mizuochi H. and Okazaki K. (2006) The origin of Darwin hybrid tulips analyzed by flow cytometry, karyotype analyses and genomic *in situ* hybridization Euphytica (2006) 151:279-290

Ramanna, M.S. and Jacobsen, E. (2003). Relevance of sexual Polyploidization for crop improvement. Euphytica 133:3-18

Van Raamsdonk, L.W.D., Eikelboom, W., De Vries, T. and Straathof, Th.P. (1997) The systematics of the genus *Tulipa* L., ActaHortic. 430:821-828

Van Tuyl, J.M., Chung, M-Y., Chung, J-D, Lim, K.B. (2002) Introgression with Lilium hybrids: Introgression studies with the GISH method on *L. longiflorum*× *Asiatic, L.longiflorum*× *L. rubellum* and *L. auratum*× *L. henryi*The lily yearbook of the NALS 55: 17-22, 70-72

Van Tuyl, J.M., De Vries, J.N., Bino, R.J. and Kwakkenbos A.A.M. (1989) Research on polyploidy in interspecific hybrids of *Lilium* by flow cytometry. Cytologia 54:737-745

Van Tuyl, J.M., Meijer B. and Van Dien M.P (1992) The use of orzalin as an alternative for colchicines in in vitro chromosome doubling of *Lilium* and *Nerine*.

Van Tuyl, J.M. and Van Creij M.G.M. (2006) Flower Breeding and Genetics, 623-641. Verhoeven, H.A., Sree Ramulu, K., and Dijkhuis, P., 1990. A comparison of the effects of micronuclei in cell-suspension cultures of Nicotiana plumbaginifolia. Planta 182:408-414

Wan Y., Duncan D.R., Rayburn A.L., Petolino J.F., and Widholm, J.M., 1991. The use of antimicrotubule herbicides for the production of doubled haploid plants from anther-derved maize callus. Theor. Appl. Gen. 81(2): 205-211

Zhou. S. (2007) Intergenomic recombination and introgression breeding in Longgiflorum X Asiatic lilies.

APPENDIX I: Poller	germination	testing results.
---------------------------	-------------	------------------

Name er bulbs species rate % KeesNelis x Cantata 16 5 Hybrid 5 5 20 5 15 KeesNelis x Cantata 24 5 Hybrid 0 20 30 2 10 KeesNelis x Cantata 241 5 Hybrid 0 15 2 5 15 KeesNelis x Cantata 411 5 Hybrid 0 15 2 5 15 KeesNelis x Cantata 89191- Darwin 0 15 5 <th></th> <th>numb</th> <th>Number of</th> <th></th> <th>Gern</th> <th>ninatio</th> <th>n</th> <th></th> <th></th>		numb	Number of		Gern	ninatio	n		
1 2 3 4 5 KeesNelis x Cantata 89191- 89191- KeesNelis x Cantata 24 5 Hybrid 0 20 30 2 10 KeesNelis x Cantata 41 5 Hybrid 0 15 2 5 15 KeesNelis x Cantata 89191 - KeesNelis x Cantata 89191 - 67 5 Hybrid 0 15 2 5 15 KeesNelis x Cantata 89191 - KeesNelis x Cantata 89191 - 89191- S $Darwin$ 0 15 5 5 5 5 0 10 20 40 30 KeesNelis x Cantata 89191 - 8901 $Darwin$ 0 15 5 5 5 5 6 5 $4ybrid$ 10 10 40 20 40 KeesNelis x Cantata 89191 - 5 7 7 2 30 20 40 50 KeesNelis x Cantata	Name	er		species					
KeesNelis x Cantata '16 5 Hybrid 5 5 20 5 16 KeesNelis x Cantata 241 5 Hybrid 0 20 30 2 10 KeesNelis x Cantata 89191- 441 5 Hybrid 0 15 2 5 15 KeesNelis x Cantata 56 5 Hybrid 0 5 5 15 KeesNelis x Cantata 67 5 Hybrid 0 15 5 5 5 KeesNelis x Cantata 89191- 90 5 Hybrid 0 15 5									WK 5
KeesNelis x Cantata 24 5 Hybrid 0 20 30 2 10 KeesNelis x Cantata 411 5 Hybrid 0 15 2 5 15 KeesNelis x Cantata 59191- Darwin 0 5 5 15 KeesNelis x Cantata 67 5 Hybrid 0 15 5	KeesNelis x Cantata		5		5	5	20	5	15
KeesNelis x Cantata 41 5 Hybrid 0 15 2 5 15 KeesNelis x Cantata 58 5 Hybrid 0 5 5 15 KeesNelis x Cantata 89191- 67 5 Hybrid 40 20 40 30 KeesNelis x Cantata 89191- 90 5 Hybrid 0 15 5 5 5 KeesNelis x Cantata 90 5 Hybrid 10 10 40 20 40 30 KeesNelis x Cantata 99191- 96 Darwin 41 10 10 40 20 40 30 KeesNelis x Cantata 9191- 91 Darwin 10 1 10 5 <	KeesNelis x Cantata		5		0	20	30	2	10
KeesNelis x Cantata 58 5 Hybrid 0 5 15 15 KeesNelis x Cantata 89191- 89191- KeesNelis x Cantata 89191- 89191- KeesNelis x Cantata 89191- 90 Darwin 5 Darwin Darwin 90 0 15 5 5 5 5 KeesNelis x Cantata 90 5 Hybrid 10 10 40 20 40 30 KeesNelis x Cantata 99191- 96 Darwin Hybrid 10 10 10 40 20 40 30 KeesNelis x Cantata 9111- 911 Darwin 111 5 Hybrid 10 1 10 5	KeesNelis x Cantata		5		0	15	2	5	15
KeesNelis x Cantata 67 5 Hybrid 40 20 40 30 KeesNelis x Cantata 89191- 89 Darwin 90 15 5 </td <td>KeesNelis x Cantata</td> <td></td> <td>5</td> <td></td> <td>0</td> <td>5</td> <td></td> <td>5</td> <td>15</td>	KeesNelis x Cantata		5		0	5		5	15
KeesNelis x Cantata 89 5 Hybrid 0 15 6 10 30 KeesNelis x Cantata 89191- 111 5 Hybrid 10 1 10 40 20 40 50 Friendship 38002 5 gesneriana 7 2 20 50 15 35 P9 38003 5 gesneriana 7 20 40 50 40 </td <td>KeesNelis x Cantata</td> <td></td> <td>5</td> <td></td> <td>40</td> <td></td> <td>20</td> <td>40</td> <td>30</td>	KeesNelis x Cantata		5		40		20	40	30
KeesNelis x Cantata 90 5 Hybrid 25 5 0 10 30 KeesNelis x Cantata 96 5 Hybrid 10 10 40 20 KeesNelis x Cantata 89191- 111 5 Hybrid 10 10 40 20 Friendship 38002 5 gesneriana 2 30 20 40 Sachi 38003 5 gesneriana 2 20 50 15 35 P9 38008 5 7. 20 40 50 40 Strong Gold 33102 4 gesneriana 40 40 40 40 White Marvel 33103 5 gesneriana 60 50 40 50 Black Diamond 1416 5 gesneriana 50 40 40 40 Viking 1468 5 50 60 50 50 60 50 50 Monte Carlo 90001 50 gesneriana 5 60 50 50 <td>KeesNelis x Cantata</td> <td></td> <td>5</td> <td></td> <td>0</td> <td>15</td> <td>5</td> <td>5</td> <td>5</td>	KeesNelis x Cantata		5		0	15	5	5	5
KeesNelis x Cantata 96 5 Hybrid 10 10 40 20 KeesNelis x Cantata 89191- 111 5 Darwin Hybrid 10 1 10 5 Friendship 38002 5 gesneriana gesneriana 2 20 50 15 35 P9 38003 5 gesneriana gesneriana 2 20 50 15 35 P9 38008 5 20 40 50 7. 2 40 50 Jan ReusxRecreado 38009 5 gesneriana gesneriana 60 30 50 40	KeesNelis x Cantata		5		25	5	0	10	30
KeesNelis x Cantata 111 5 Hybrid 10 1 10 5 Friendship 38002 5 gesneriana 2 30 20 40 Sachi 38003 5 gesneriana 2 20 50 15 35 P9 38008 5 20 40 50 7 Jan ReusxRecreado 38009 5 gesneriana 60 30 50 40 Strong Gold 33102 4 gesneriana 40 40 40 40 White Marvel 33103 5 gesneriana 10 40 50 40 Black Diamond 1416 5 gesneriana 60 50 50 7 ReinierPaping 1424 5 gesneriana 50 60 1 25 Monte Carlo 90001 50 gesneriana 5 60 50 50 Bellona 90002 50	KeesNelis x Cantata		5		10	10	40	20	
Friendship 38002 5 $\frac{T}{gesneriana}$ 2 30 20 40 Sachi 38003 5 $\frac{T}{gesneriana}$ 2 20 50 15 35 P9 38008 5 20 40 50 15 35 Jan ReusxRecreado 38009 5 $gesneriana$ 60 30 50 40 Strong Gold 33102 4 $gesneriana$ 60 30 50 40 White Marvel 33103 5 $\frac{T}{r}$ 60 50 40 30 Black Diamond 1416 5 $gesneriana$ 60 50 50 7 ReinierPaping 1424 5 $gesneriana$ 50 40 40 Viking 1468 5 50 60 50 50 50 Bellona 90001 50 $\frac{T}{r}$ 5 60 50 50 50 50 Kees	KeesNelis x Cantata		5		10	1	10	5	
Friendship 38002 5 gesneriana 2 30 20 40 Sachi 38003 5 gesneriana 2 20 50 15 35 P9 38008 5 20 40 50 40 Jan ReusxRecreado 38009 5 gesneriana 60 30 50 40 Strong Gold 33102 4 gesneriana 40 40 40 40 White Marvel 33103 5 gesneriana 10 40 50 40 30 Black Diamond 1416 5 gesneriana 60 50 50 60 1 25 Monte Carlo 90001 50 gesneriana 50 60 50 50 60 50 50 Bellona 90002 50 gesneriana 5 60 50 50 50 50 50 50 50 50 50 50 50									
Sachi 38003 5 gesneriana 2 20 50 15 35 P9 38008 5 20 40 50 5 Jan ReusxRecreado 38009 5 gesneriana 60 30 50 40 Strong Gold 33102 4 gesneriana 40 40 40 White Marvel 33103 5 gesneriana 10 40 50 40 Black Diamond 1416 5 gesneriana 60 50 50 ReinierPaping 1424 5 gesneriana 50 40 40 Viking 1468 5 50 60 1 25 Monte Carlo 90001 50 gesneriana 50 60 50 50 Bellona 90002 50 gesneriana 5 60 50 50 KeesNelis 90004 50 gesneriana 0 10 50	Friendship	38002	5	gesneriana	2		30	20	40
Jan ReusxRecreado 38009 5 T. gesneriana 60 30 50 40 Strong Gold 33102 4 gesneriana 40 40 40 40 White Marvel 33103 5 gesneriana 10 40 50 40 30 Black Diamond 1416 5 gesneriana 60 50 50 50 ReinierPaping 1424 5 gesneriana 50 40 40 Viking 1468 5 50 60 1 25 Monte Carlo 90001 50 gesneriana 50 60 50 50 Bellona 90002 50 gesneriana 5 60 50 50 50 Bellona 90003 50 gesneriana 5 60 50 50 50 50 50 50 50 50 50 50 50 50 50 50 50 50	Sachi	38003	5		2	20	50	15	35
Jan ReusxRecreado 38009 5 gesneriana 60 30 50 40 Strong Gold 33102 4 gesneriana 40 40 40 40 White Marvel 33103 5 gesneriana 10 40 50 40 30 Black Diamond 1416 5 gesneriana 60 50 50 7 ReinierPaping 1424 5 gesneriana 50 40 40 Viking 1468 5 - 50 60 1 25 Monte Carlo 90001 50 gesneriana 50 60 50 50 Bellona 90002 50 gesneriana 5 60 50 50 50 Bellona 90003 50 gesneriana 2 40 20 40 50 Strong Stream 90004 50 gesneriana 0 10 50 50 50	P9	38008	5		20		40	50	
Strong Gold 33102 4 gesneriana 40 40 40 White Marvel 33103 5 Gesneriana 10 40 50 40 30 Black Diamond 1416 5 gesneriana 60 50 50 7 ReinierPaping 1424 5 gesneriana 50 40 40 Viking 1468 5 - 50 60 1 25 Monte Carlo 90001 50 gesneriana 50 60 50 50 Bellona 90002 50 gesneriana 5 60 50 50 Bellona 90003 50 gesneriana 5 60 50 50 50 Cantate 90004 50 gesneriana 0 10 50 50 50 Ile de France 90006 50 gesneriana 10 50 50 50 Ile de France 90006	Jan ReusxRecreado	38009	5	gesneriana	60	30	50	40	
White Marvel 33103 5 gesneriana 10 40 50 40 30 Black Diamond 1416 5 gesneriana 60 50 50 50 50 50 50 50 50 50 50 50 50 50 50 40 40 50 50 40 40 50 50 40 40 50 50 40 40 50 50 40 40 50 50 40 40 50 50 40 40 50 50 60 50 60 50 50 60 50 50 60 50 </td <td>Strong Gold</td> <td>33102</td> <td>4</td> <td>gesneriana</td> <td></td> <td>40</td> <td>40</td> <td>40</td> <td></td>	Strong Gold	33102	4	gesneriana		40	40	40	
Black Diamond 1416 5 gesneriana 60 50 50 ReinierPaping 1424 5 gesneriana 50 40 40 Viking 1468 5 50 60 1 25 Monte Carlo 90001 50 gesneriana 50 60 50 40 Christmas Dream 90002 50 gesneriana 5 60 50 50 Bellona 90003 50 gesneriana 2 40 20 40 50 KeesNelis 90004 50 gesneriana 0 10 50 50 50 50 Ile de France 90006 50 T. 80 50 50 50 50	White Marvel	33103	5	gesneriana	10	40	50	40	30
ReinierPaping 1424 5 gesneriana 50 40 40 Viking 1468 5 50 60 1 25 Monte Carlo 90001 50 gesneriana 50 50 60 50 40 Christmas Dream 90002 50 gesneriana 5 60 50 50 50 Bellona 90003 50 gesneriana 2 40 20 40 50 KeesNelis 90004 50 gesneriana 0 10 50 50 50 Ile de France 90006 50 7. 10 50 50 50	Black Diamond	1416	5	gesneriana		60	50	50	
Monte Carlo 90001 50 T. gesneriana 50 50 60 50 40 Christmas Dream 90002 50 gesneriana 5 60 50 50 50 Bellona 90003 50 gesneriana 2 40 20 40 50 KeesNelis 90004 50 gesneriana 0 10 50 50 50 Ile de France 90006 50 50 70 70 70	ReinierPaping	1424	5			50	40	40	
Monte Carlo 90001 50 gesneriana 50 50 60 50 40 Christmas Dream 90002 50 gesneriana 5 60 5	Viking	1468	5			50	60	1	25
Christmas Dream 90002 50 T. gesneriana 5 60 50 50 Bellona 90003 50 gesneriana gesneriana 2 40 20 40 50 KeesNelis 90004 50 gesneriana gesneriana 0 10 50 50 50 Cantate 90005 50 7. fosteriana 80 50 50 50 Ile de France 90006 50 7. gesneriana 10 50 30 50									
Bellona 90003 50 T. gesneriana 2 40 20 40 50 KeesNelis 90004 50 gesneriana 0 10 50 50 50 Cantate 90005 50 7. fosteriana 80 50 50 60 Ile de France 90006 50 7. gesneriana 10 50 30 50	Monte Carlo	90001	50						
KeesNelis 90004 50 T. gesneriana 0 10 50 50 Cantate 90005 50 7. fosteriana 80 50 50 60 Ile de France 90006 50 7. gesneriana 10 50 30 50 50	Christmas Dream	90002	50	Т.					50
Cantate 90005 50 T. fosteriana 80 50 50 60 Ile de France 90006 50 <i>T.</i> gesneriana 10 50 30 50 50	Bellona	90003	50						50
Ile de France 90006 50 T. gesneriana 10 50 30 50 50 20160- Darwin 1 </td <td>KeesNelis</td> <td>90004</td> <td>50</td> <td></td> <td></td> <td></td> <td></td> <td></td> <td>50</td>	KeesNelis	90004	50						50
20160- Darwin	Cantate	90005	50						60
	lle de France	90006	50		10	50	30	50	50
	Rellong v (102 Jugg v Contata)		Б		1	15	5	5	1
20160- Darwin		20160-		Darwin					5

l	20160-		Darwin				.	
Bellona x (102 Juan x Cantata)	5 20164-	5	Hybrid Darwin	1	3	5	1	5
Bellona x (106 Juan x Cantata)	1	5	Hybrid	0	15	5	15	5
Bellona x (106 Juan x Cantata)	20164- 2	5	Darwin Hybrid	10	5	5	30	5
· · · · · · · · · · · · · · · · · · ·	20164-		Darwin			20		
Bellona x (106 Juan x Cantata)	4 20165-	2	Hybrid Darwin			30		
Bellona x (107 Juan x Cantata)	2	5	Hybrid	30	5	10	10	
Bellona x (108 Juan x Cantata)	20166- 1	2	Darwin Hybrid					10
Bellona x (110 Juan x Cantata)	20168- 3	2	Darwin Hybrid			30		25
· · · · · · · · · · · · · · · · · · ·	20170-		Darwin					20
Bellona x (112 Juan x Cantata)	4 20170-	2	Hybrid Darwin			25		
Bellona x (112 Juan x Cantata)	7	5	Hybrid	1	40	25	20	30
Bellona x (113 Juan x Cantata)	20171- 8	5	Darwin Hybrid	25	10	20	15	5
Pollona v (119 Contata v Juan)	20176- 3	5	Darwin	2	40	35	5	
Bellona x (118 Cantata x Juan)	20179-	5	Hybrid Darwin					
Bellona x (121 Cantata x Juan)	1 20180-	5	Hybrid Darwin	5	5	20	25	20
Bellona x (122 Cantata x Juan)	3	2	Hybrid			20		20
Bellona x (135 Cantata x Mad. Lef.)	20185- 2	5	Darwin Hybrid	40	5	30	30	20
Bellona x (135 Cantata x Mad.	20185-		Darwin	1				
Lef.) Bellona x (137 Cantata x Mad.	4 20187-	5	Hybrid Darwin		30	20	20	30
Lef.)	12	5	Hybrid	5	5	5	10	15
Bellona x (143 Princeps x Mad. Lef.)	20190- 4	2	Darwin Hybrid		30	30		20
Bellona x (148 Cantata x Princeps)	20193- 5	2	Darwin Hybrid			30		30
Bellona x (148 Cantata x	20193-		Darwin	-			4.0	
Princeps) Ile de France x (121 Cantata x	7 20214-	5	Hybrid Darwin	2	5	10	10	20
Juan)	2	2	Hybrid			20		
lle de France x (137 Cantata x Mad. Lef.)	20221- 3	2	Darwin Hybrid			5		
lle de France x (138 Cantata x Mad. Lef.)	20222- 4	2	Darwin Hybrid			5		
lle de France x (155 Princeps x	20230-		Darwin	_	10			
Cantata) Generaal de Wet x (102 Juan x	9 20231-	5	Hybrid Darwin	5	40	40	30	15
Cantata)	1	5	Hybrid	30		25	40	30
Generaal de Wet x (102 Juan x Cantata)	20231- 8	2	Darwin Hybrid			5		2
Generaal de Wet x (104 Juan x	20232-		Darwin	5	10	40	50	
Cantata) Generaal de Wet x (104 Juan x	2 20233-	5	Hybrid Darwin	5	10		- 50	
Cantata) Generaal de Wet x (104 Juan x	1 20233-	2	Hybrid Darwin			20		10
Cantata)	10	2	Hybrid			40		
Generaal de Wet x (104 Juan x Cantata)	20233- 7	5	Darwin Hybrid	2	5	50	20	5
,	20241-		Darwin					
Pax x (102 Juan x Cantata)	2 20242-	5	Hybrid Darwin	2	60	50	30	30
Pax x (104 Juan x Cantata)	1	5	Hybrid	0	50	1	1	25
Pax x (135 Cantata x Mad. Lef.)	20251- 1	5	Darwin Hybrid	5	30	5	3	1
Pax x (135 Cantata x Mad. Lef.)	20251- 2	5	Darwin Hybrid	5	5	5	2	5
	20255-		Darwin					
Pax x (147 Cantata x Princeps)	2 20256-	5	Hybrid Darwin	0	15	10	5	10
Pax x (149 Princeps x Cantata)	20230	2	Hybrid	0		10		

Pax x (149 Princeps x Cantata)	20256- 3	2	Darwin Hybrid			20		10
Pax x (154 Princeps x Cantata)	20258- 1	5	Darwin Hybrid	2	10	20	15	10
Pax x (155 Princeps x Cantata)	20259- 1	5	Darwin Hybrid	10	30	50	40	
Pax x (155 Princeps x Cantata)	20259- 12	5	Darwin Hybrid	5	1	20	10	15
Pax x (155 Princeps x Cantata)	20259- 13	5	Darwin Hybrid	1	10	1	3	15
Pax x (155 Princeps x Cantata)	20259- 23	5	Darwin Hybrid		60		20	5

Bellona x (136 Cantata x Mad. Lef.)	S- 20186- 2	2	Darwin Hybrid			40		
Pax x (137 Cantata x Mad. Lef.)	S- 20253- 1	5	Darwin Hybrid	10	50	30	15	30

Appendix II: Flow cytometry result by crossing between diploid mothers and selected diploid fathers which have 2n pollen. There were 2 seedlings have been tested in each cross.

Patental	Mother	Mother Father Ploidy					Percent			
polyploidy			2n	4n	3n	6n	% C2	%	%	%
	000054 E	20170 7 D 11						C4	<u>C3</u>	C6
G2x G2x G2x G2x	080054 Escape 080049 Michael	20170-7 Bellona	2x				100%			
G2x G2x G2x G2x	080049 Michael 080062 Ile de France	20170-7 Bellona 20170-7 Bellona	2x 2x				100% 100%			
G2x G2x G2x G2x	080062 He de France	20170-7 Bellona	2x 2x				100%			
G2x G2x G2x G2x	080062 lie de France	20170-7 Bellona	2x 2x				100%			
G2x G2x G2x G2x	080062 Ile de France	20170-7 Bellona	2x 2x				100%			
	070016 Bolroy		24				10070			
G2x G2x	Silver	20170-7 Bellona			3x				100%	
G2x G2x	080064 Leen v/d Mark	S-20186-2 Bellona			3x				100%	
G2x G2x	080064 Leen v/d Mark	S-20186-2 Bellona			3x				100%	
G2x G2x	080064 Leen v/d Mark	S-20186-2 Bellona			3x				100%	
G2x G2x	080063 White Marvel	S-20186-2 Bellona	2x				100%			
G2x G2x	080063 White Marvel	S-20186-2 Bellona	2x				100%			
G2x G2x	080063 White Marvel	S-20186-2 Bellona	2x				100%			
G2x G2x	080063 White Marvel	S-20186-2 Bellona	2x				100%			ļ
G2x G2x	080063 White Marvel	S-20186-2 Bellona	2x				100%			
G2x G2x	080063 White Marvel	S-20186-2 Bellona	2x				100%			
G2x G2x	080063 White Marvel 080063 White	S-20186-2 Bellona	2x				100%			
G2x G2x	Marvel 080063 White	S-20186-2 Bellona	2x				100%			
G2x G2x	Marvel 080063 White	S-20186-2 Bellona	2x				100%			
G2x G2x	Marvel 080063 White	S-20186-2 Bellona	2x				100%			
G2x G2x	Marvel 080063 White	S-20186-2 Bellona	2x				100%			
G2x G2x	Marvel 080063 White	S-20186-2 Bellona	2x				100%			
G2x G2x	Marvel 080063 White	S-20186-2 Bellona	2x				100%			
G2x G2x	Marvel 080063 White	S-20186-2 Bellona	2x				100%			
G2x G2x	Marvel 080063 White	S-20186-2 Bellona	2x				100%			
G2x G2x	Marvel 080063 White	S-20186-2 Bellona	2x				100%			
G2x G2x	Marvel 080063 White	S-20186-2 Bellona	2x				100%			
G2x G2x	Marvel 080063 White	S-20186-2 Bellona	2x				100%			
G2x G2x	Marvel 080063 White	S-20186-2 Bellona	2x				28%			
G2x G2x	Marvel	S-20186-2 Bellona	2x				100%			
G2x G2x	080051 Royal Virgin	20241-2 Pax	2x	<u> </u>			100%		 	
G2x G2x	080051 Royal Virgin	20241-2 Pax	2x				100%			
G2x G2x	080051 Royal Virgin	20241-2 Pax	2x				100%			
G2x G2x G2x G2x	080051 Royal Virgin	20241-2 Pax	2x 2x	<u> </u>			100% 100%			
G2x G2x G2x G2x	080052 Ayake 080052 Ayake	20241-2 Pax 20241-2 Pax	2x 2x				100%			
G2x G2x G2x G2x	080052 Ayake 080052 Ayake	20241-2 Pax 20241-2 Pax					100%			
G2x G2x G2x G2x	080052 Ayake 080052 Ayake	20241-2 Pax 20241-2 Pax	2x 2x	<u> </u>					<u> </u>	
023 023	000052 Ayake	20241-2 Fax	2x	L			100%		L	L

G2x G2x	080052 Ayake	20241-2 Pax	2x	1 1	100%	1 1	
G2x G2x G2x G2x	080052 Ayake 080062 Ile de France	20241-2 Pax 20241-2 Pax	2x 2x		100%		
G2x G2x G2x G2x	080062 He de France	20241-2 Pax 20241-2 Pax	2x 2x		100%		
G2x G2x G2x G2x	080062 fie de France	20241-2 Pax 20241-2 Pax	2x 2x		100%		
G2x G2x G2x G2x			-				
022 022	080062 Ile de France 080064 Leen v/d	20241-2 Pax	2x		100%		
G2x G2x	Mark	20241-2 Pax	2x		100%		
G2x G2x	080064 Leen v/d Mark	20241-2 Pax	2x		100%		
G2x G2x	080054 Escape	20241-2 Pax	2x		100%		
G2x G2x	080063 White Marvel	20168-3 Bellona	2x		67%	33%	
G2x G2x	080063 White Marvel	20168-3 Bellona	2x		100%		
G2x G2x	080064 Leen v/d Mark	20168-3 Bellona	2x		100%		
G2x G2x	080064 Leen v/d Mark	20168-3 Bellona	2x		100%		
G2x G2x	080064 Leen v/d Mark	20168-3 Bellona	2x		100%		
G2x G2x	080064 Leen v/d	20168-3 Bellona	2x		100%		
G2x G2x	Mark 080064 Leen v/d	20168-3 Bellona	2x		100%		
G2x G2x	Mark 080064 Leen v/d	20168-3 Bellona	2x		100%		
G2x G2x	Mark 080064 Leen v/d	20168-3 Bellona	2x		100%		
G2x G2x	Mark 080064 Leen v/d	20168-3 Bellona	2x		100%		
G2x G2x	Mark 080064 Leen v/d	20168-3 Bellona	2x		100%		
	Mark 080064 Leen v/d						
G2x G2x	Mark 080064 Leen v/d	20168-3 Bellona	2x		100%		
G2x G2x	Mark 080064 Leen v/d	20168-3 Bellona	2x		100%		
G2x G2x	Mark	20168-3 Bellona	2x		100%		
G2x G2x	070013 AC 12 070013 AC 12	20168-3 Bellona	2x		100%		
G2x G2x G2x G2x		20168-3 Bellona 20168-3 Bellona	2x 2x		100% 100%		
G2x G2x G2x G2x	070013 AC 12 070013 AC 12	20168-3 Bellona	2x 2x		100%		
G2x G2x G2x G2x	070013 AC 12 070013 AC 12	20168-3 Bellona	2x 2x		100%		
G2x G2x G2x G2x	070013 AC 12 070013 AC 12	20168-3 Bellona	2x 2x		100%		
G2x G2x G2x G2x	070013 AC 12	20168-3 Bellona	2x 2x		100%		
G2x G2x G2x G2x	070013 AC 12	20168-3 Bellona	2x 2x		100%		
G2x G2x G2x G2x	070013 AC 12	20168-3 Bellona	2x 2x		100%		
G2x G2x	070013 AC 12	20168-3 Bellona	2x 2x		100%		
G2x G2x	080063 White Marvel	20190-4 Bellona	2x		100%		
G2x G2x	080064 Leen v/d Mark	20190-4 Bellona	2x		100%		
G2x G2x	080064 Leen v/d Mark	20190-4 Bellona	2x		100%		
G2x G2x	080064 Leen v/d	20190-4 Bellona	2x		100%		
G2x G2x	Mark 080054 Escape	20230-9 Ile de France	2x		100%		
G2x G2x G2x G2x	080054 Escape 080054 Escape	20230-9 Ile de France 20230-9 Ile de France	2x 2x		100%		
G2x G2x G2x G2x	060057 Arcate	20230-9 Ile de France	2x 2x		100%		
G2x G2x G2x G2x	060057 Arcate	20230-9 Ile de France	2x 2x		100%		
G2x G2x G2x G2x	060057 Arcate	20230-9 Ile de France	2x 2x		100%		
G2x G2x G2x G2x	060057 Arcate	20230-9 Ile de France	2x 2x		100%		
G2x G2x G2x G2x	060057 Arcate	20230-9 Ile de France	2x 2x		100%		
G2x G2x G2x G2x	060057 Arcate	20230-9 Ile de France	2x 2x		100%		
G2x G2x	060057 Arcate	20230-9 Ile de France	2x		100%		
G2x G2x	060057 Arcate	20230-9 Ile de France	2x		100%		
G2x G2x	060057 Arcate	20230-9 Ile de France	2x		100%		
G2x G2x	?	?	2x		100%		
G2x G2x	?	?	2x		100%		
						I I	

G2x G2x	?	?	2x		100%		
G2x G2x	?	?	2x		100%		
G2x G2x	?	?	2x		100%		
G2x G2x	G2x	GF 20180-3 2n pollen	2x	3x	63%	37%	
G2x G2x	G2x	GF 20180-3 2n pollen	2x		100%		
G2x G2x	G2x	GF 20180-3 2n pollen	2x	3x	64%	36%	
G2x G2x	G2x	GF 20180-3 2n pollen	2x		100%		

* 080054 Escape; 080049 Michail; 080062 Ile de France; 070016 Bolroy Silver; 080064 L v/d Mark; 080063 White Marvel; 080055 Royal Virgin; 080052 Aayke; 070013 AC 12; 060057 Arcate; 0912869 control; 20170-7 Bellona x (112 Juan x Cantata); S-20186-2 Bellona x (136 Cantata x Mad. Lef.); 20241-2 Pax x (102 Juan x Cantata); 20168-3 Bellona x (110 Juan x Cantata);20190-4 Bellona x (143 Princeps x Mad. Lef.); 20230-9 Ile de France x (155 Princept x Cantata)

Appendix III:Flow cytometry result by crossing between triploid mothers and selected diploid fathers which have 2n pollen. There were 2 seedlings of each crossing have been tested.

Patental	Mother	Father	Ploidy				Percent				Remark	
polyploidy			2n	4n	3n	6n	% C2	% C4	% C3	% C6		
G3x G2x	070016 Bolroy Silver	S-20253-1 Pax 2n pollen		4x				100%			18	
G3x G2x	070016 Bolroy Silver	S-20253-1 Pax 2n pollen		4x				100%			18	
G3x G2x	070016 Bolroy Silver	S-20253-1 Pax 2n pollen		4x				100%			19	
G3x G2x	070016 Bolroy Silver	S-20253-1 Pax 2n pollen		4x		5x		46%		54%	19	25
G3x G2x	070016 Bolroy Silver	S-20253-1 Pax 2n pollen		4x				100%			18	
G3x G2x	070016 Bolroy Silver	S-20253-1 Pax 2n pollen		4x		5x		67%		33%	18	26
G3x G2x	070016 Bolroy Silver	S-20253-1 Pax 2n pollen		4x				100%			18	
G3x G2x	070016 Bolroy Silver	S-20253-1 Pax 2n pollen		4x		5x		68%		32%	18	25
G3x G2x	070016 Bolroy Silver	S-20253-1 Pax 2n pollen				5x				100%	26	
G3x G2x	070016 Bolroy Silver	S-20253-1 Pax 2n pollen				5x				100%	25	
G3x G2x	070016 Bolroy Silver	S-20253-1 Pax 2n pollen		4x				100%			18	
G3x G2x	070016 Bolroy Silver	S-20253-1 Pax 2n pollen		4x		5x		30%		70%	19	25
G3x G2x	070016 Bolroy Silver	S-20253-1 Pax 2n pollen		4x				100%			19	
G3x G2x	070016 Bolroy Silver	S-20253-1 Pax 2n pollen		4x				100%			18	
G3x G2x	080049 Michail	S-20253-1 Pax 2n pollen	2x		3x		59%		41%		11	15
G3x G2x	080049 Michail	S-20253-1 Pax 2n pollen	2x				100%				10	
G3x G2x	080049 Michail	S-20253-1 Pax 2n pollen	2x 2x	1			100%				10	
05A 02A		5 20255 TTuk 211 ponen	24				10070					<u> </u>
G3x GF2x	BolroySilver	20180-3 2n pollen		3- 4x				100%			18	
G3x GF2x	BolroySilver	20180-3 2n pollen		3- 4x		5x		46%			19	24
G3x GF2x	BolroySilver	20180-3 2n pollen		3- 4x		5x			58%	42%	18	25
G3x GF2x	BolroySilver	20180-3 2n pollen		3- 4x	-	5x		26%			19	24
G3x GF2x	BolroySilver	20180-3 2n pollen		3- 4x					100%		18	
G3x GF2x	BolroySilver	20180-3 2n pollen		3- 4x					100%		17	
G3x GF2x	BolroySilver	20180-3 2n pollen		3- 4x		5x			54%	46%	17	25
G3x GF2x	BolroySilver	20180-3 2n pollen		3- 4x		5x		65%	35%		17	24
G3x GF2x	BolroySilver	20180-3 2n pollen		3- 4x					100%		17	
G3x GF2x	BolroySilver	20180-3 2n pollen		3- 4x					100%		18	
G3x GF2x	BolroySilver	20180-3 2n pollen		3- 4x					100%		18	
G3x GF2x	BolroySilver	20180-3 2n pollen		3- 4x		5x		75%			18	23
G3x GF2x	BolroySilver	20180-3 2n pollen		3- 4x		5x		19%	81%		18	24
G 2 G 22				-	-							
G3x GF2x	BolroySilver	20171-8 2n pollen		-		5x		100%		ļ	24	└──
G3x GF2x	BolroySilver	20171-8 2n pollen		3- 4x					100%		17	
G3x GF2x	BolroySilver	20171-8 2n pollen				5x				100%	24	
G3x GF2x	BolroySilver	20171-8 2n pollen		3- 4x				100%			18	
G3x GF2x	BolroySilver	20171-8 2n pollen		3- 4x				100%			18	
G3x GF2x	BolroySilver	20171-8 2n pollen				5x		100%			24	
G3x GF2x	BolroySilver	20171-8 2n pollen		3- 4x		5x			44%	56%	17	25
G3x GF2x	BolroySilver	20171-8 2n pollen		3- 4x		5x		72%		28%	18	24

G3x GF2x	BolroySilver	20171-8 2n pollen	3- 4x			100%	17	
G3x GF2x	BolroySilver	20171-8 2n pollen	3- 4x			100%	18	

			Ploidy			Percent		
Genotype	Number	Treatment	2n	4n	8n	% C2	% C4	% C8
TT	062433	None	2x			100%		
TT	062433	0.001%	2x			100%		
TT	062433	0.001%	2x			68%	32%	
TT	062433	0.001%	2x			100%		
TT	062433	0.003%		4x			100%	
TT	062433	0.003%		4x			95%	5%
TT	062433	0.003%	2x			100%		
OT	082154	0.001%	2x			100%		
OT	082154	0.001%		4x			66%	34%
OT	082154	0.001%		4x			52%	48%
OT	082154	0.003%	2x			36%	64%	
OT	082154	0.003%	2x			27%	73%	
TT	061098	0.003%	2x			78%	22%	
TT	061098	0.003%	2x			100%		
TT	061098	0.003%	2x			80%	20%	
TT	061098	0.003%	2x			100%		
TT	061098	0.001%	2x			100%		
TT	061098	0.001%	2x			100%		
TT	061098	0.001%		4x			91%	9%
TT	061098	0.001%	2x			54%	46%	
TT	061098	0.001%	2x			97%	3%	
TT	061097	0.001%	2x			95%	5%	
TT	061097	0.001%	2x			100%		
TT	061097	0.001%	2x			100%		
TT	061097	0.001%	2x			100%		
TT	061097	0.001%		4x			100%	
TT	061097	0.001%	2x			100%		
TT	061097	0.003%		4x			100%	
TT	061099	0.003%	2x			100%		
TT	061099	0.003%		4x			45%	55%
TT	061099	0.003%			8x			100%
TT	061099	0.003%	2x			100%		
ТО	082171	0.003%	2x			91%	9%	
ТО	082171	0.001%	2x			92%	8%	
			25	8	1		Total	34
			74%	24%	3%			100%

Appendix IV: Original flow cytometry testing result.